

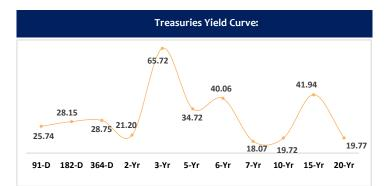
NEWS HEADLINES

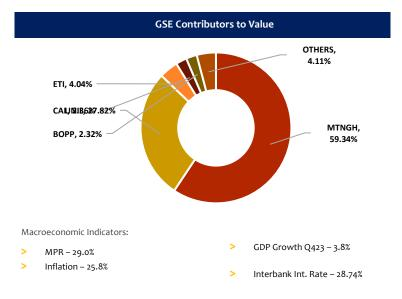
- Ghana's revenue-to-GDP ratio projected to rise to 18% in 2029; expenditure to remain stable at 21% of GDP: Ghana is poised for a notable fiscal shift over the next six years, with the revenue-to-GDP ratio expected to climb steadily, according to the International Monetary Fund's April 2024 Fiscal Monitor. This promising trend signals an increasing government revenue base relative to the economy's size, potentially bolstering public spending on critical infrastructure and social programmes. In contrast, the expenditure-to-GDP ratio is anticipated to remain relatively stable, fluctuating between 21.2% and 21.8% from 2024 to 2029. This suggests a measured approach to public spending, reflecting a commitment to fiscal prudence amidst rising revenues. (Norvanreports)
- Fitch Solutions projects 19.0% average inflation for Ghana in 2024: Fitch Solutions is projecting an average inflation of 19.0% for Ghana in 2024. Senior Country Risk Analyst at Fitch Solutions, Mike Kruiniger said though the March 2024 inflation showed an uptick, this can be primarily attributed to base-side effects and expects inflation to resume a downward trend in the coming months. Mr. Kruiniger concluded, saying, the government will increase expenditure in 2024 focusing on enhancing enough public welfare programmes which will then inject additional demands into the economy. (Myjoyonline)

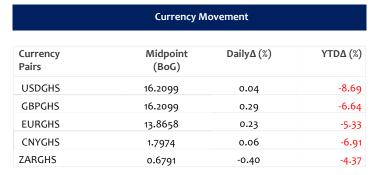
EQUITIES								
Daily Statistics	Previous Level	Current Level	Daily∆ (%)	YTD (%)				
GSE-CI	3,504.34	3,504.34	0.00	+11.95				
GSE-FSI	2,044.52	2,044.52	0.00	+7.52				
Market Cap (GHSmn)	78,340.37	78,354.15	0.02	+6.04				
Tot. Value Traded (GHS)	14,115,420.37	33,383.27	-99.76					
Tot. Volume Traded	8,749,923	24,308	99.76					

GSE Gainers			GSE Decline	rs	
Stock	Cl. Px	Daily∆ (%)	Stock	Cl. Px	Daily∆ (%)
GLD	322.75	1.49		_	

FIXED INCOME						
Summary of GFIM	Volume of Trades	No.of Trades				
New GoG-Notes & Bonds	500,819,587	12				
Old GoG-Notes & Bonds	-	-				
Treasury Bills	188,338,565	757				
Corporate Bonds	1,195,890	1				
Grand totals	690,354,042	770				







Upcoming Events:

Disclaimer - SIC Brokerage and its employees do not make any guarantee or other promise as to any results that may be obtained from using our content. No one should make any investment decision without first consulting his or her own Investment advisor and conducting his or her own research and due diligence. SIC Brokerage disclaims any and all liabilities in the event that any Information, commentary, analysis, opinions, advice and/or recommendations prove to be inaccurate, incomplete or unreliable, or result in any investment or other losses.